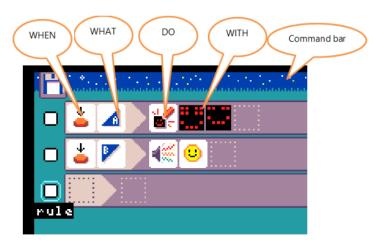
MicroCode Quick Start Guide

EDITING MODES



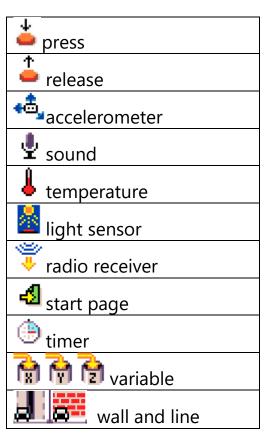
The MicroCode language is defined in terms of **pages**, where a page has a list of **rules**, and each rule consists of a **When** section and a **Do** section, each with a list of programming **tiles**.

A RULE



EVENTS





Event parameters



Some events can have parameters. Push events indicate the button required. Those for the variable event are used or evaluated in order for the event to proceed. Timer events indicate the seconds for starting the timer.

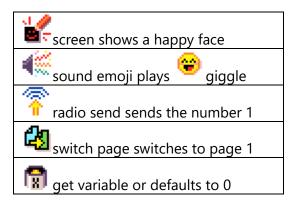
Command tiles

show image	radio send
show number	radio set group
sound emoji	switch page
play notes	set variable
	robot



Command parameters

Each command tile can have parameters. There are defaults, which gives an idea of the options



Pages

All rules on a single Microcode page are active. Rules on another page become active with a switch-page command.

https://microsoft.github.io/microcode/docs/samples/hot-potato